


Doodle Emporium

A Stress Relieving Adult Coloring Book

Lori Geisler





Doodle Emporium

A Stress Relieving Adult Coloring Book

Lori Geisler



Blue Star Coloring Books is in San Antonio, TX and Portland, OR.



Teamwork makes the dream work: This book was illustrated by Lori, designed by Peter, written by Gabe and published by CJ. Adult Coloring Book, Stress Relieving Patterns and Blue Star are trademarks of PCG Publishing Group, LLC. The copyright © belongs to Blue Star as of 2016. We reserve all of our rights.

Printed in the United States of America.

We Love What You Create

And We Want to Shout It From the Rooftops



#bluestarcoloring bluestarcoloring.com

Show Us Your Art We'll Show The World

We'll never be perfect, but that won't stop us from trying. Your feedback makes us a better company. We want your ideas, criticism, compliments or anything else you think we should hear! Oh, and if you don't love this coloring book, we'll refund your money immediately. No questions asked. Send anything and everything to contact@bluestarcoloring.com. T

How to Use This Book



Break out your crayons or colored pencils.



Turn off your phone, tablet, computer, whatever.



Find your favorite page in the book. That is the beginning.



Start coloring.




If you notice at any point that you are forgetting your worries, daydreaming freely or feeling more creative, curious, excitable, delighted, relaxed or any combination thereof, take a deep breath and enjoy it. Remind yourself that coloring, like dancing or falling in love, does not have a point. It is the point.





When you don't feel like it anymore, stop.




















































































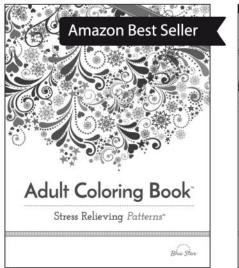











READY FOR THE NEXT ONE?

























Look for the Blue Star

bluestarcoloring.com

---- About the Artist m



The two loves of my life are my family - I am married to a wonderful man and the mother of a lovely son - and my art, which I studied at Ball State University.

I draw inspiration from the encouragement of my mother, family and friends, and from their supportive responses to each new piece of work that I complete.



An Emporium of 34 Doodles to COLOR

- 1. Break out your crayons or colored pencils.
- 2. Turn off your phone, tablet, computer, whatever.
- Find your favorite page in the book. That is the beginning.
- 4. Start coloring.
- 5. If you notice at any point that you are forgetting your worries, daydreaming freely or feeling more creative, curious, excitable, delighted, relaxed or any combination thereof, take a deep breath and enjoy it. Remind yourself that coloring, like dancing or falling in love, does not have a point. It is the point.
- 6. When you don't feel like it anymore, stop.

Blue Star